

Quick Ship

WISDOM PLAYGROUNDS offers a wide variety of Quick Ship options to make any project a little faster, without jeopardizing the quality of the product to do so. When ordering a Quick Ship item, the standard delivery time is 3-5 days from the time the order is placed.

Wisdom Playgrounds is an industry leader in providing a quick solution to delivering playgrounds fast and efficiently. We understand that there is a need for playgrounds to be offered at a reasonable cost in order to be a part of the greater solution to keeping children and adults active and living a healthy lifestyle full of activity. We are proud to offer equipment that is environmentally safe, along with high quality and durability.

WisePLAY Quick Ship
WisePLAY Inclusive Quick Ship
WiseTOT Quick Ship
WiseNEX Quick Ship
WiseFREE Quick Ship
WiseSITE Quick Ship



WisePLAY Quick Ship

WisePLAY Quick Ship playgrounds are a great solution for anyone that needs to enhance their facility with quality play space and needs to do so quickly. As the name suggests, QuickShip playgrounds can be on-site in a very short time frame. Quick Ship playgrounds provide a variety of activities in a small or medium-sized space. With the weight and size of these structures being smaller, it keeps the cost of purchasing the structure down, as well as the overall shipping costs.

WisePLAY structures are built with 3.5" posts instead of 5" posts, which allows the structure to be lighter, and more versatile. Every playground in the Quick Ship section has the options of either a Primary color palette, or a Nature color palette. Without sacrificing features such as safety or durability, we accommodate getting you a high quality playgrounds packed full of activities in a QUICK AND TIMELY manner.

















SHININ BRIGHT I QSWP-350002

Ages: 2-12 Fall Height: 48" Use Zone: 35'×28'

Equipment Size: 22'10"×15'3"

Timbers: 28

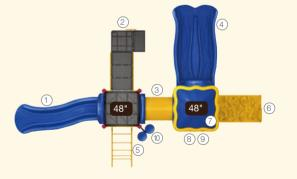












- 4ft Single Slide
 3 31" Crawl Tunnel
- 4ft Arch Climber
- Pyramid Roof
- 2 ADA 4ft Transfer Station4 4ft Double Slide6 4ft/5ft Rock Climber
- 6) 4ft/5ft Rock Climber 8) Saddle Seat (Below)

















MONKEY PLAY I QSWP-350001

Ages: 2-12 Fall Height: 48" Use Zone: 26'×24'

Equipment Size: 13'11"×11'8"

Timbers: 23

NATURE

















① 4ft/5ft Rock Climber 3 Gears Panel

2 4ft Single Slide
 4 Saddle Seat (Below)

CHARLESTON I QSWP-350012

Ages: 2-12 Fall Height: 48" Use Zone: 29'×28'

Equipment Size: 17'2"×15'6"

Timbers: 23

₩

NATURE



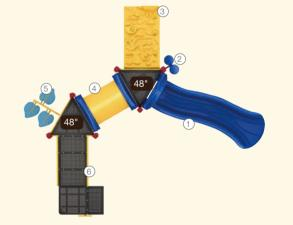






PRIMARY





4ft Single Slide
 4ft/5ft Rock Climber

2 Bongo4 31" Crawl Tunnel



























NORTHERN PLACE | QSWP-350016

Ages: 2-12 Fall Height: 48" Use Zone: 26'×35'

Equipment Size: 13'11"×22'3"

Timbers: 23

NATURE









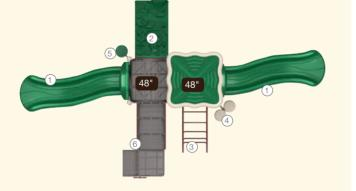












4ft Single Slide
 4ft Arch Climber

2 4ft/5ft Rock Climber 4 Bongo

AUGUSTA I QSWP-350009

Ages: 2-12 Fall Height: 48" Use Zone: 39'×29'

Equipment Size: 26'2"×17'9"

Timbers: 28

NATURE



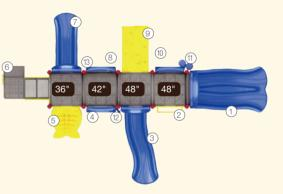












- 4ft Double Slide
 3 4ft Single Slide
 5 2ft/3ft Fish Climber
- 7 3ft Single Slide 9 4ft/5ft Rock Climber

11) Bongo

② 3ft Upright Vertical Climber④ Four In A Row Panel⑥ 3ft ADA Stairs ® Gears Panel 10 World Map Panel 12 Rain Wheel































BUGALOO I QSWP-350008

Ages: 2-12 Fall Height: 48" Use Zone: 30'×30'

Equipment Size: 17'10"×17'1"

Timbers: 31

NATURE



















- ① 4ft Double Slide ③ 4ft Single Slide
- 7 Hex Leaf Roof
- ② 4ft Leaf Step Climber ④ 4ft/5ft Rock Climber 6 Saddle Seat (Below)
- 8 ADA 4ft Transfer Station

SADIE CREEK I QSWP-350028

Ages: 2-12 Fall Height: 60"

Use Zone: 33'×31'

Equipment Size: 19'4"×18'8"

Timbers: 27

NATURE





₩











- ① Beads & Cups Panel ③ 5ft Wing Climber
- (5) 4ft/5ft Rock Climber
- 7 Counter Panel (Below)
- Saddle Seat (Below)
 5ft Single Slide 6 Gears Panel

8 4ft Single Slide



W/O Roof 100





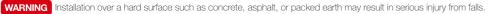


















SPEED RACER | QSWP-350025

Ages: 2-12 Fall Height: 48" Use Zone: 27'×34'

Equipment Size: 21'10"×15'8"

Timbers: 28

NATURE





















② 4ft Double Slide 4 4ft Single Slide 6 3ft Snake Climber

PALM SPRINGS I QSWP-350059

Ages: 2-12 Fall Height: 60" Use Zone: 26' x 24'

Equipment Size: 21'2"×16'1"

Timbers: 26

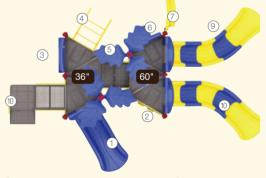












- 3ft Single Slide
 Gears Panel
 Palm Topper
- 7 Counter Panel 9 5ft Sectional Slide 45°Left Turn
- ② 5ft Vertical Climber④ 3ft Arch Climber⑥ Beads & Cups Panel
- ® Bongo
- 10 5ft Sectional Slide 45°Right Turn































ROCKY I QSWP-350046

Ages: 2-12 Fall Height: 60" Use Zone: 34' x 31'

Equipment Size: 21'4"×18'11"

Timbers: 26

NATURE







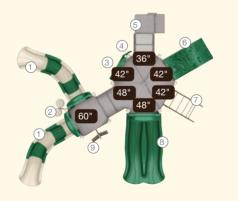












- ① 5ft Sectional Slide 45°Left Turn ③ Gears Panel
- (5) ADA 3ft Transfer Station
- 7 4ft Arch Climber
- 9 4ft Straight Rung Climber
- 2 Bongo4 Rain Wheel
- 6 4ft/5ft Rock Climber 8 4ft Double Slide

JANIE I QSWP-350045

Ages: 2-12 Fall Height: 60" Use Zone: 33' x 34'

Equipment Size: 20'10"×21'7"

Timbers: 27

NATURE



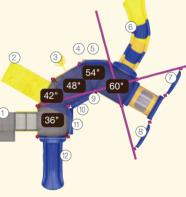












- ADA 3ft Transfer Station
 4ft Pod Climber
- (5) Saddle Seat
- 7 Puzzle Insert
- 4ft/5ft Rock Climber
 Maze Panel
 5ft Sectional Slide 45°Left Turn
 Beads & Cups Insert
 - 10 Gears Panel





Leaf Roof 32



















AHOY MATE I QSWP-350021

Ages: 2-12 Fall Height: 48" Use Zone: 34'×29'

Equipment Size: 27'4"×16'13"

Timbers: 25

NATURE







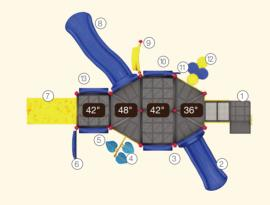












- ADA Transfer Station
 World Map Panel
 Four In A Row Panel
 4tt/5ft Rock Climber
- © Counter Panel
- 11) Rain Wheel

② 3ft Single Slide④ 4ft Leaf Climber Puzzle Panel 8 4ft Single Slide 10 Gears Panel

2 3ft Trunk Climber

₩

NATURE

Timbers: 29

Ages: 5-12

Fall Height: 72"

Use Zone: 30'x34'





Equipment Size: 17'7"×21'4"

CAROUSEL I QSWP-350020



PRIMARY





- Maze Panel
 4ft Single Slide
 6ft Sectional Slide

(ii) Counter Panel (Below)

- 7 4ft Double Slide Rain Wheel
- ADA 3ft Transfer Station
 4 4ft PE Rock Climber World Map Panel 8 6ft Leaf Step Climber

10 Saddle Seat (Below)



W/O Roof 100





























SHADY PINES I QSWP-350005

Ages: 5-12 Fall Height: 60" Use Zone: 41'×30'

Equipment Size: 28'6"×17'3"

Timbers: 29

NATURE

PRIMARY







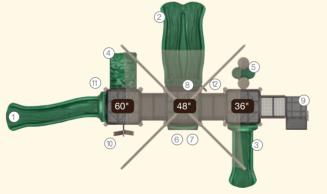












OLYMPIA

Ages: 5-12 Fall Height: 60" Use Zone: 32'x50'

Equipment Size: 37'11"×19'8"

Timbers: 34

NATURE









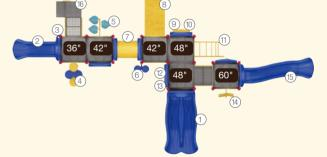
I QSWP-350023











- 1) 4ft Double Slide
- 3 Rain Wheel
 5 4ft Leaf Step Climber
- 7 31" Crawl Tunnel 9 ABC Panel
- 11) 4ft Arch Climber 3 Saddle Seat (Below)
- ② 3ft Single Slide④ 3ft Trunk Climber 6 Bongo
- 8 4ft/5ft Rock Climber (10) Counter Panel (Below) 12 World Map Panel
- 14 5ft Wing Climber







5ft Single Slide
 3ft Single Slide
 3ft Trunk Climber

7 Saddle Seat (Below)

ADA 3ft Transfer Station



② 4ft Double Slide ④ 4ft/5ft Rock Climber

8 14ft x 14ft Square Shade

World Map Panel


10 5ft Wing Climber

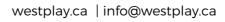


















HARPERS PLACE I QSWP-350019

Ages: 5-12 Fall Height: 72" Use Zone: 29'×47'

Equipment Size: 34'10"×17'1"

Timbers: 32

NATURE





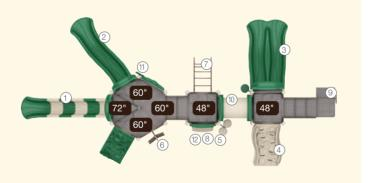








PRIMARY



- 6ft Sectional Slides
 4ft Double Slide
- ⑤ Bongo
- 7 4ft Arch Climber
- ADA Transfer Station
- ② 5ft Single Slide ④ 4ft/5ft Rock Climber
- 6 5ft Wing Climber ® Counter Panel(Below)
- 10 31" Crawl Tunnel

TIMBER TRACKS I QSWP-350006

Ages: 5-12 Fall Height: 60" Use Zone: 30'x34'

Equipment Size: 22'10"×15'3"

Timbers: 28





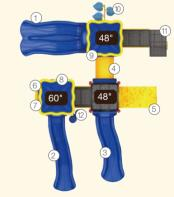












- ① 4ft Double Slide ③ 4ft Single Slide ⑤ 4ft/5ft Rock Climber
- 7 Counter Panel (Below) Saddle Seat (Below)
- 2 5ft Single Slide4 31" Crawl Tunnel6 Gears Panel
- 8 Safety Panel 10 4ft Leaf Step Climber 12 Bongo









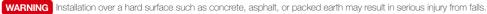






















LEAFY TIME I QSWP-350003

Ages: 5-12 Fall Height: 84" Use Zone: 31'×31'

Equipment Size: 18'6"×19'

Timbers: 28

NATURE









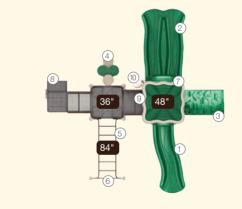












- 4ft Single Slide
 3 4ft/5ft Rock Climber
- (5) Challenge Ladder
- 2 4ft Double Slide4 3ft Trunk Climber
- **6** Overhead Entry Ladder

ALL POINTS QSWP-350015

Ages: 5-12 Fall Height: 84" Use Zone: 34'×28'

Equipment Size: 21'6"×16'

Timbers: 28

NATURE
















7 Rain Wheel





























JUNGLE PLAY I QSWP-350026

Ages: 5-12 Fall Height: 84" Use Zone: 29'×31'

Equipment Size: 19'×16'11"

Timbers: 25

NATURE





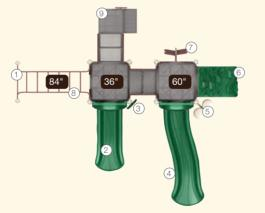












- Overhead Entry Ladder
 Rain Wheel
- 7 5ft Wing Climber
- ② 3ft Single Slide 4 5ft Single Slide
- 6 4ft/5ft Rock Climber

I QSWP-350027 **MIGHTY MAGIC**

Ages: 5-12 Fall Height: 84" Use Zone: 33'x32'

Equipment Size: 20'10"×19'3"

Timbers: 29

NATURE





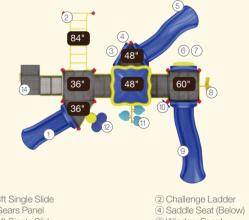












- 3ft Single Slide
 Gears Panel
 4ft Single Slide
 Counter Panel (Below)

- 9 5ft Single Slide 1) 4ft Leaf Step Climber
- ® 5ft Wing Climber 10 Rain Wheel



Window Panel



Pyramid Roof 11





















DENVER I QSWP-350022

Ages: 5-12 Fall Height: 60" Use Zone: 40'×28'

Equipment Size: 27'4"×16'

Timbers: 27
















PRIMARY









- (5) 4ft Leaf Step Climber
- 7 4ft Double Slide
- ② Four In A Row Panel④ Rain Wheel⑥ 3ft PE Rock Climber
- ADA Transfer Station

FALCON RIDGE I QSWP-350014

Ages: 5-12 Fall Height: 72" Use Zone: 48'×29'

Equipment Size: 35'3"×16'8"

Timbers: 32

NATURE





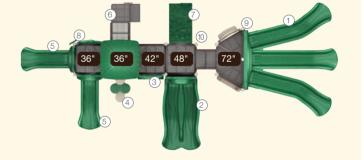












- ① 6ft Triple Slide ③ Gears Panel
- (5) 3ft Single Slide
- 7 4ft/5ft Rock Climber
- 2 4ft Double Slide4 3ft Trunk Climber 6 3ft ADA Stairs














W/O Roof 00

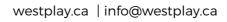












WisePLAY Quick Ship



WisePLAY Quick Ship









DAVIS GRAY I QSWP-350044

Ages: 5-12 Fall Height: 48" Use Zone: 29' x 28' Equipment Size: 16'5"×16'

Timbers: 24

PRIMARY





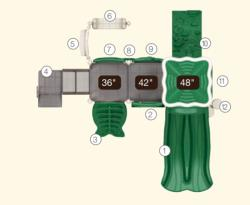
NATURE











- ① 4ft Double Slide ③ 3ft Fish Climber
- (5) Maze Panel
- 7 Counter Panel
- 9 Safety Panel
- Gears Panel
 ADA 3ft Transfer Station
 Saddle Seat
- 8 Rain Wheel 10 4ft/5ft Rock Climber

MOUNT RAINIER I QSWP-350018

Ages: 5-12 Fall Height: 60" Use Zone: 35'x32'

Equipment Size: 22'6"×19'9"

Timbers: 27













- 5ft Single Slide
 5ft Single Slide Right Turn 5 2ft/3ft Fish Climber
- ② 5ft Single Slide Left Turn④ 3ft Single Slide



Pyramid Roof 11







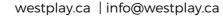


























KENAI I QSWP-350061

Ages: 5-12 Fall Height: 84" Use Zone: 36' x 26'

Equipment Size: 23'3"×13'9"

Timbers: 25

NATURE









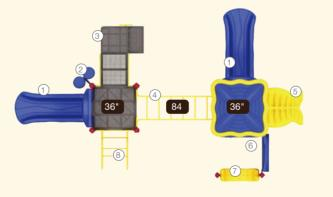












- ① 3ft Single Slide ③ ADA 3ft Transfer Station
- ⑤ 2ft/3ft Fish Climber
- ② Bongo④ Challenge Ladder
- 6 ABC Panel

POETER I QSWP-350062

Ages: 5-12 Fall Height: 72" Use Zone: 36'×29'

Equipment Size: 23'10"×16'9"

Timbers: 28



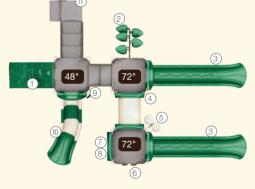












- ① 4ft Rock Climber ③ 6ft Straight Slide

- 7 Beads & Cups Panel (Above)
- ② 4ft Leaf Step Climber ④ Saddle Seat (Below) 6 5ft PE Rock Climber



Pine Topper 00



Pyramid Roof 11



Leaf Roof 12



Shade Roof 13

























TIMBER RIDGE | QSWP-350063

Ages: 5-12 Fall Height: 60" Use Zone: 37'×35'

Equipment Size: 24'6"×22'2"

Timbers: 31

NATURE











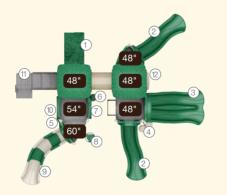












- ① 4ft Rock Climber ③ 4ft Double Slide
- 3 Rain Wheel
- 7 Four In A Row Panel 9 4ft Sectional Slide 45° Left Turn
- 2 4ft Single Slide 4 Bongo 6 PE Stool
- 8 5ft Pod Climber 10 Maze Panel 12 Window Panel

WILD RUN I QSWP-350064

Ages: 5-12 Fall Height: 84" Use Zone: 51' x 32'

Equipment Size: 39'×19'1"

Timbers: 37















- 6ft Triple Sectional Split Slide
 Rain Wheel
 4ft/5ft Rock Climber
- 7 4ft Arch Climber 9 90° Overhead Swinging Rings
- 11 PE Stool
- (13) 4ft Leaf Step Climber
- ② Bongo④ Saddle Seat⑥ Gears Panel
- (8) Clear Panel
 (10) ADA 3ft Transfer Station
- 12 Net Climber-Ladder
- 4ft Double Slide































GALENA I QSWP-350065

Ages: 5-12 Fall Height: 84" Use Zone: 51'×38'

Equipment Size: 39'×25'8"

Timbers: 38

NATURE

















- 1) 4ft Double Slide
- 3 4ft/5ft Rock Climber
- (5) 6ft Sectional Slide 45°Left Turn
- 7 Rain Wheel
- 9 Four In A Row Panel
- (1) Gears Panel
- 13 Net Climber-Ladder
- 15 Saddle Seat

- 2 5ft Wing Climber
- 4 Bongo 6 6ft Sectional Slide 45°Right Turn
 Window Panel
- 10 Counter Panel (Below) 12 4ft Straight Rung Climber
- (4) Overhead Rotating Rings
- (6) ADA 3ft Transfer Station

Equipment Size: 27'1"×29'8" Timbers: 34

Fall Height: 84"

Use Zone: 40' x 42'

Ages: 5-12

PRIMARY

SKYLER I QSWP-350066















- ① 5ft Sectional Slide 45°Left Turn ③ 5ft Wing Climber
- (5) Maze Panel
- 7 90° Overhead Swinging Rings
- 9 Net Climber-Ladder
- 1) 5ft Wing Climber
- ② 5ft Sectional Slide 45°Right Turn④ ADA 3ft Transfer Station
- 6 Overhead Rotating Rings ® 3ft Trunk Climber
- 10 4ft Arch Climber















WisePLAY Quick Ship



WisePLAY Quick Ship







MCKINLEY I QSWP-350067

Ages: 5-12 Fall Height: 84" Use Zone: 35'×33'

Equipment Size: 32'8"×20'6"

Timbers: 31

NATURE

















- 3ft Single Slide
 Net Climber-Ladder
- (5) ADA 4ft Transfer Station
- 7 Gears Panel
- ② 3ft Fish Climber
- Bongo
 Str Double Slide
 Str Sectional Slide 45°Right Turn
- 10 4ft Leaf Step Climber

FAIRBANKS I QSWP-350068

Ages: 5-12 Fall Height: 36" Use Zone: 31' x 25' Equipment Size: 18'9"×12'

Timbers: 23

NATURE

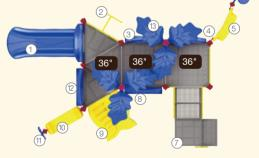












- 3ft Single Slide
 Gears Panel
 Counter Panel

- 7 ADA 4ft Transfer Station
- 9 2ft/3ft Fish Climber 11 Rain Wheel
- Bongo
 World Map Panel 10 Saddle Seat 12 Window Panel

3ft Wing Climber
 Beads & Cups Panel



















Palm Topper 06



Leaf Roof 12









NONNY I QSWP-350069

Ages: 5-12 Fall Height: 84" Use Zone: 43'×21' Equipment Size: 31'×8'9"

Timbers: 27

NATURE PRIMARY





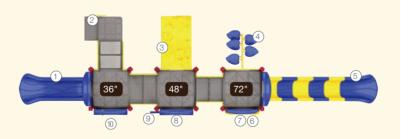












- ① 3ft Single Slide ③ 4ft/5ft Rock Climber
- (5) 6ft Sectional Slides
- 7 Saddle Seat (Below)
- ② ADA 4ft Transfer Station④ 6ft Leaf Step Climber
- 6 4ft/5ft Rock Climber
- World Map Panel

BONGO PLAY I QSWP-350011

Ages: 5-12 Fall Height: 72" Use Zone: 39'×26'

Equipment Size: 26'9"×13'11"

Timbers: 27


















- 5 6ft Sectional Slides
- ② Bongo ④ 4ft Leaf Step Climber 6 Counter Panel (Below)































JURASSIC I QSWP-350040

Ages: 2-5 Fall Height: 48" Use Zone: 34'×26'

Equipment Size: 22'×14'5"

Timbers: 26

NATURE








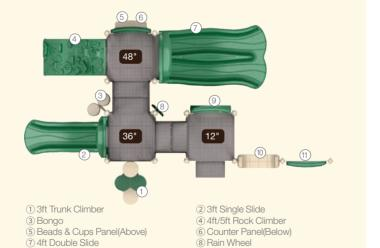












10 Saddle Seat

MINNIE I QSWP-350041

Ages: 2-5 Fall Height: 36" Use Zone: 26' x 18' Equipment Size: 14'x6'

Timbers: 20

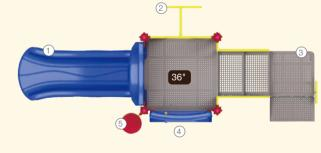












① 3ft Single Slide ③ ADA 3ft Transfer Station

② 3ft Snake Climber 4 Gears Panel



Pyramid Roof 11



Gears Panel















WisePLAY Quick Ship



WisePLAY Quick Ship









BOBBIE I QSWP-350042

Ages: 2-5 Fall Height: 36" Use Zone: 32' x 22'

Equipment Size: 19'3"×13'9"

Timbers: 24

NATURE









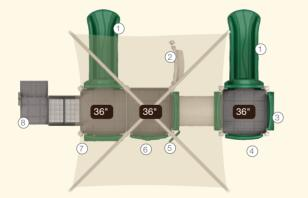












- 3ft Single Slide
 World Map Panel
- 5 Rain Wheel
- Counter Panel
 Beads & Cups Panel
- 6 Safety Panel

WINDER I QSWP-350058

Ages: 2-5 Fall Height: 60" Use Zone: 31' x 30'

Equipment Size: 18'9"×17'2"

Timbers: 26



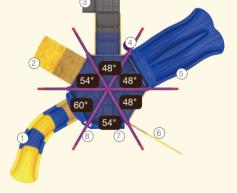












- ① 5ft Sectional Slide 45°Left Turn ③ ADA 3ft Transfer Station
- 5 4ft Double Slide
- 4ft/5ft Rock Climber
 PE Stool
 Sail PE Climbing Panel

































PLAY TIME QSWP-350010

Ages: 2-5 Fall Height: 48" Use Zone: 41'×28'

Equipment Size: 28'11"×15'2"

Timbers: 28

NATURE







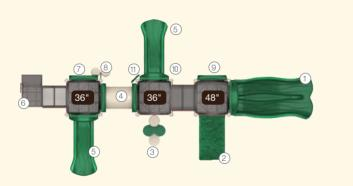












- ① 4ft Double Slide ③ 3ft Trunk Climber
- (5) 3ft Single Slide
- 7 Large Window Panel
- World Map Panel
- 4ft/5ft Rock Climber
 31" Crawl Tunnel
- 6 ADA 4ft Transfer Station
- ® Bongo

10 Saddle Seat

₩

ZAK I QSWP-350060

Ages: 2-5 Fall Height: 60" Use Zone: 58' x 19'

Equipment Size: 45'4"×6'11"

Timbers: 35

NATURE


















3 Bongo
5 Beads & Cups Panel
7 Maze Panel
9 Four in A Row Panel

1) 3ft Single Slide

- 11) 3ft Straight Rung Climber (13) 3ft Fish Climber
- ② ABC Panel

16" 22" 28" 34"

- Safety Panel
 Challenge Ladder
- 8 Rain Wheel 10 Clear Panel
- 12 World Map Panel (4) Gears Panel 16 Puzzle Panel



































SUNNY DAYS I QSWP-350004

Ages: 2-5 Fall Height: 36" Use Zone: 30' x 25'

Equipment Size: 17'5"×12'11"

Timbers: 24

NATURE






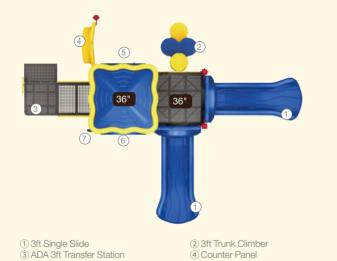












TURTLE ISLAND I QSWP-350056

Ages: 2-5 Fall Height: 36" Use Zone: 30'x28'

Equipment Size: 17'11"×15'11"

Timbers: 25

NATURE

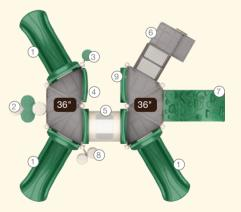












- ① 3ft Single Slide ③ PE Stool
- 5 31° Crawl Tunnel 7 4ft/5ft Rock Climber Gears Panel
- ② 3ft Trunk Climber Inground Footer ④ Beads & Cups Panel 6 ADA 4ft Transfer Station









(5) Gears Panel



4 Counter Panel

6 Four In A Row Panel













₩

1) 3ft Single Slide 3 Gears Panel

Ages: 2-5

Fall Height: 36"

Timbers: 28

COLOR

Use Zone: 23'×14'

(5) Four in A Row Panel













Ages: 2-5 Fall Height: 48" Use Zone: 28'×23'

Equipment Size: 16'1"×10'10"

Timbers: 23









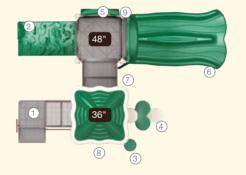












- ① ADA 3ft Transfer Station ③ PE Stool
- (5) Gears Panel
- 7 Rain Wheel
- 2 4ft/5ft Rock Climber 4 3ft Trunk Climber 6 4ft Double Slide Maze Panel









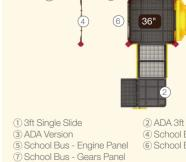












② ADA 3ft Transfer Station

② Rain Wheel④ ADA 3ft Transfer Station

NEW 3.5 🕏 🜂 🚓 👬 😂

KIDZ BUS I QS76-21079

Equipment Size: 16'4"×8'6"

School Bus - Steering Wheel Panel
 School Bus - Window Panel



WisePLAY Inclusive Quick Ship

All-inclusive playgrounds are accessible, but At Wisdom Playgrounds we understand Following some fundamental principals, an inclusive playground will ensure that everyone

playground work for everyone is co-locating more challenging activity. At Wisdom, we can

WisePLAY Inclusive playgrounds are artistically crafted with 3.5" OD galvanized steel support and more versatile. Without sacrificing features getting you a high quality playgrounds packed full of activities.

















MEMPHIS I QSWP-350037

Ages: 5-12 Fall Height: 60" Use Zone: 56'×42'

Equipment Size: 43'9"×29'11"

Timbers: 39

NATURE











PRIMARY







- 3 5ft Sectional Slide Left Turn 5) 5ft Arch Climber
- 7 Counter Panel (Below) World Map Panel
- (11) Maze Panel 3 2ft/3ft Fish Climber
- (15) Clear Panel 17 Beads & Cups Panel
 - (18) 4ft Leaf Step Climber







6 Beads & Cups Panel(Above)

8 5ft Straight Rung Climber

(10) Puzzle Panel Balance Steps
 Four In A Row Panel

W/O Roof 00











ATLANTA I QSWP-350038

Ages: 5-12 Fall Height: 48" Use Zone: 41'x35'

Equipment Size: 29'×22'8"

Timbers: 33

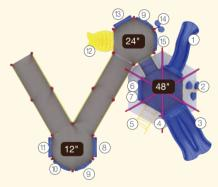












- 4ft Single Slide
 3 4ft Double Slide
 4ft Arch Climber

- 7 Saddle Seat (Below)
- 9 Safety Panel (1) Gears Panel
- (13) Four In A Row Panel (15) Beads & Cups Panel
- Aft Leaf Step Climber
 Rain Wheel
 ABC Panel(Above)
 Saddle Seat (Below)
- 10 Maze Panel
- (1) 2ft/3ft Fish Climber (14) Bongo











WiseTOT **Quick Ship**

WiseTOT Quick Ship playgrounds are a great so quickly. As the name suggests, WiseTOT days. The WiseTOT series was developed with the little ones in mind. WiseTot's colorful and and have fun! Featuring sensory elements like moving parts to provide endless amounts of entertainment.











WISE DOC QS76-21003

Ages: 2-5 Equipment Size: 5' x 5'







WISE FIRE HOUSE QS76-21002

Ages: 2-5 Equipment Size: 5' x 6'













Ages: 2-5

Equipment Size: 5' x 5'



WiseTOT Quick Ship













QSYJ001368 Ages: 2-12













Ages: 2-12 Use Zone: 14'×12'









QSYJ001370

Ages: 2-12 Use Zone: 13'×10'











Ages: 2-12 Use Zone: 13'x10'











SKY COPTER SAM QSYJ001367

Ages: 2-12 Use Zone: 14'×11'











ZOOMSTER QSYJ001366

Ages: 2-12 Use Zone: 12'x10'











HAPPY HARVESTER QSYJ001318

Ages: 2-12 Use Zone: 10'x12'











7 SEAS QSYJ001320-V01

Ages: 2-12 Use Zone: 10'x13'

NEW









SEQUOIA I QSWP-350057

Ages: 6-23 Months Use Zone: 32'×17'

Equipment Size: 20'4"×11'

Timbers: 19

NATURE

PRIMARY



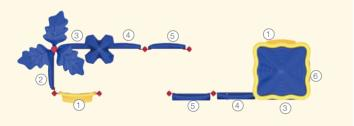












- 3 Beads & Cups Insert
- 2 World Map Panel 4 Maze Insert 6 Clock Insert

WIGGLE WORM I QSWP-350047

Ages: 6-23 Months Use Zone: 21'×14'

Equipment Size: 14'8"×7'11"

Timbers: 18

NATURE

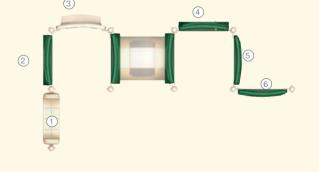












1) Saddle Seat 3 Counter Panel

Leaf Roof 12

② World Map Panel④ Gears Panel



















Pyramid Roof 11

Leaf Roof 12

Shade Roof 13

westplay.ca | info@westplay.ca











GALILEO I QSWP-350052

Ages: 6-23 Months Use Zone: 17'×18'

Equipment Size: 10'3"×11'11"

Timbers: 15

NATURE

PRIMARY



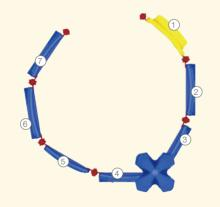












- ① Beads & Cups Panel ③ World Map Panel
- ⑤ Puzzle Panel
- ② Jungle Adventure Insert④ Gears Panel 6 Four In A Row Panel

HIDEOUT I QSWP-350054

Ages: 6-23 Months Use Zone: 22'×18'

Equipment Size: 15'5"×11'9"

Timbers: 16

NATURE







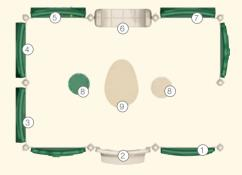












- ① Maze Panel ③ Four In A Row Panel
- (5) Gears Panel 7 World Map Panel
- Counter Panel
 ABC Panel Saddle Seat

8 12" Single Trunk Climber















Palm Topper 06



WiseTOT Quick Ship



WiseTOT Quick Ship



NEW





ASHTON I QSWP-350055

Ages: 6-23 Months Fall Height: 24" Use Zone: 19'×23'

Equipment Size: 12'4"×14'8"

Timbers: 19

NATURE



















- 1) 2ft Single Slide 3 Rain Wheel
- (5) Beads & Cups Panel 7 World Map Panel
- 6 Bongo

- ② Gears Panel④ Maze Panel
- 8 Large Window Panel

W/O Roof 00







WORLD TRAVELER | QSWP-350048

Ages: 6-23 Months Fall Height: 48" Use Zone: 17'×14'

Equipment Size: 12'4"×10'8"

Timbers: 15

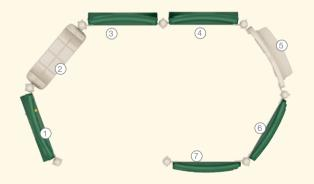












- Gears Panel
 World Map Panel
- (5) Counter Panel
- ② Saddle Seat④ ABC Panel 6 Puzzle Panel















YESTERYEARS QSWP-350007

Ages: 6-23 Months Use Zone: 26'×21'

Equipment Size: 12'2"×15'5"

Timbers: 22

NATURE





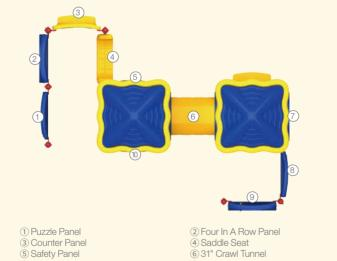












KIDZ CORNER I QSWP-350024

Ages: 6-23 Months Use Zone: 15'×15' Equipment Size: 8'7"×8'7"

Timbers: 19

NATURE

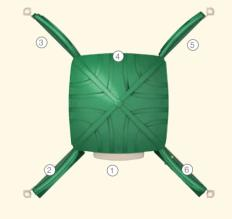












3 Beads & Cups Panel

② ABC Panel 4 Maze Panel 6 Gears Panel







(5) Safety Panel

7 ABC Panel



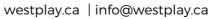
 Maze Panel 10 Beads & Cups Panel











WiseTOT Quick Ship



WiseTOT Quick Ship



NEW





BITTERROOT I QSWP-350051

Ages: 6-23 Months Fall Height: 12" Use Zone: 22'×20'

Equipment Size: 15'2"×13'5"

Timbers: 18

NATURE

PRIMARY

















- Counter Panel
 Maze Panel
- 5 Big Window Panel
- ② Four In A Row Panel Saddle Seat

NATURE

- 6 World Map Panel



FALKVILLE I QSWP-350049

PRIMARY

Ages: 6-23 Months

Use Zone: 19'x22'

Equipment Size: 12'4"×12'9"

3.5 6-23 X 143-47

Fall Height: 24"

Timbers: 18





① 3ft Single Slide ③ Rain Wheel ⑤ ABC Panel

To Safety Panel

(1) Clear Panel

9 Bongo



2) 2ft/3ft Fish Climber4) Puzzle Panel6) Maze Panell

10 Beads & Cups Panel

® Gears Panel







Leaf Roof 12





westplay.ca | info@westplay.ca

W/O Roof 00

WiseTOT Quick Ship



WiseTOT Quick Ship









TIME FLYER I QSWP-350053

Ages: 6-23 Months Use Zone: 15'×18'

Equipment Size: 12'3"×19'4"

Timbers: 16

NATURE

PRIMARY



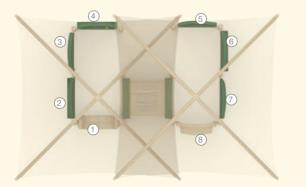












- ① Saddle Seat 3 Maze Panel
- ⑤ Puzzle Panel
- 7 Beads & Cups Panel
- ② ABC Panel④ Gears Panel
- 6 Four In A Row Panel

ASTER I QSWP-350050

Ages: 6-23 Months Fall Height: 30" Use Zone: 19'x22'

Equipment Size: 12'4"×12'8"

Timbers: 19

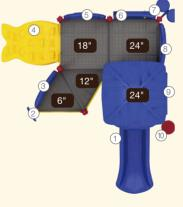












- 3ft Single Slide
 Puzzle Panel
- Safety Panel
- 7 Bongo

- ② Rain Wheel ④ 2ft/3ft Fish Climber 6 Gears Panel
- 8 Beads & Cups Panel









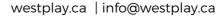














Leaf Roof 32



PIKES PEAK I QSWP-350013

Ages: 6-23 Months Use Zone: 14'×13' Equipment Size: 7'6"×7'

Timbers: 17


NATURE

PRIMARY









3 Gears Panel





(4) Four In A Row Panel(5) Saddle Seat





Shade Roof 33











QUEEN THYME I QSBS35CS-0011

Ages: 6-23 Months Use Zone: 11'x11' Equipment Size: 4'7"×4'5"

Timbers: 11

COLOR









1) Crocodile Puzzle Insert 3 Gears Panel

(2) World Map Panel















Ages: 6-23 Months Use Zone: 16'×16' Equipment Size: 10'×9'4"

QSAT50TH-0008-NG

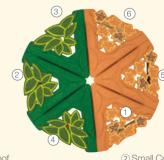
Timbers: 13 **COLOR**











① Hex Leaf Roof ③ Gears Panel (5) Kitchen Panel

② Small Crocodile Puzzle Insert④ Four In A Row Panel⑥ Counter Panel

W/O Roof 00

WiseNEX **Quick Ship**

Part of the WiseWORX Series, WiseNEX engaging. WiseNEX is the perfect solution







TRAIL BLAZER I QSFS-CL0017

Ages: 5-12 Fall Height: 84" Use Zone: 42'×43'

Equipment Size: 29'×9'31"















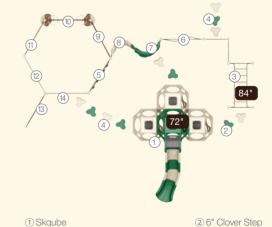












- ③ Challenge Ladder
- Net Climber-Grass & Ladybug
 Vertical Rock Climber-L

3 Sail PE Climbing Panel

- Honeycomb Net Climber 11 Net Climber-Ladder
- 4) 18" Clover Step S Balance Bridge
 Vertical Rock Climber-S
- (ii) Single Post Overhead Rotating Rings
- 12 Rung Challenge Climber
- (14) Vertical Net Link









DALLAS I QSFS-CL0013

Ages: 5-12 Fall Height: 84" Use Zone: 44'×30'

Equipment Size: 31'×7'18"

NATURE

PRIMARY


















2 6" Clover Step

QUICK STEP I QSFS-CL0016

Ages: 5-12 Fall Height: 84" Use Zone: 31'x31'

Equipment Size: 18'10"×18'4"







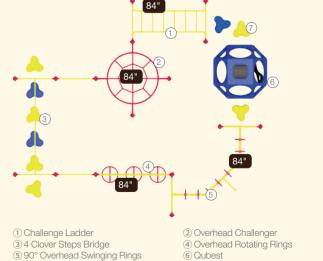












WiseNEX Quick Ship

(4) 6ft PE Climber w/Deck

6 Sail PE Climbing Panel

W

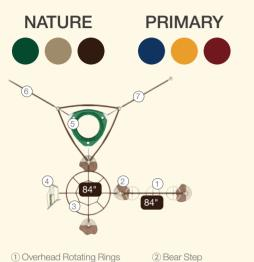
WiseNEX Quick Ship



SPIDER QSFS-CL0015

Ages: 5-12 Fall Height: 84" Use Zone: 30'×28'

Equipment Size: 18'×15'6"



- ① Overhead Rotating Rings 3 Overhead Challenger
- (5) O-zone Climber
- 7 Net Climber-Ladder

























MOOSE TRACKS QSFS-CL0026N

Ages: 5-12 Fall Height: 12" Use Zone: 15' x 11'









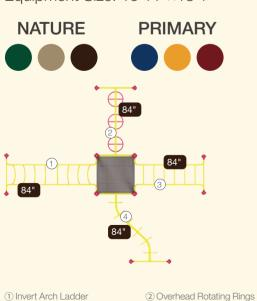


① Bear Step

THE CHALLENGER QSFS-CL0014

Ages: 5-12 Fall Height: 84" Use Zone: 28'×31'

Equipment Size: 15'11"×18'1"





















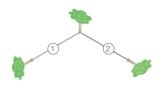






Ages: 5-12 Fall Height: 68" Use Zone: 28' x 20'

QSFS-CL0018N



1 Vertical Net Link 2 Power Rungs



3 Challenge Ladder

4 Zig Zag Overhead Rings

WiseFREE **Quick Ship**

are a great solution for religious organizations, is placed. With ADA options available, these





ARCH POST SWING QSAS-350801 Color Option:





BUCKET TREE SWING QSSPS-0801-TS Color Option:



SINGLE POST SWING W/TOT ARM QSSPS-0801-1A Color Option:





FULL BUCKET SEAT



BELT SEAT





SINGLE CLEVIS CONNECTOR

Number	Description	Use Zone
AS-350801	3.5" Arch Swing Frame 8ft-1 Bay	24'×32'
AS-350802	3.5" Arch Swing Frame 8ft-2 Bay	36'×32'
AS-350803	3.5" Arch Swing Frame 8ft-3 Bay	48'×32'
AS-350804	3.5" Arch Swing Frame 8ft-4 Bay	60'×32'
SPS-0801	5" Single Post Swing 8ft-1 Bay	24'×32'
SPS-0802	5" Single Post Swing 8ft-2 Bay	36'×32'
SPS-0803	5" Single Post Swing 8ft-3 Bay	48'×32'
SPS-0804	5" Single Post Swing 8ft-4 Bay	60'×32'
SPS-0801-1A	5" Single Post Swing 8ft 1- Bay W/ARM	30'×32'
SPS-0801-TS	5" Single Post Swing Bucket Tree Swing	30'×32'
SS-0011	Full Bucket Seat & Galvanized Steel Chain Set	Sold Separately
SS-0012	Belt Seat & Galvanized Steel Chain Set	Sold Separately









Slides





QUBEST I QSQB-210001

Age: 5-12 Fall Height:48" Use Zone:17'×17'

NATURE PRIMARY







SKQUBE I QSQB-210002

Age: 5-12 Fall Height:72" Use Zone:24'×29'

NATURE

PRIMARY









Q I QSQB-21097

Age: 2-12 Fall Height:24" Use Zone:17'×17'

NATURE PRIMARY









RUBY QUBE I QSQB-210004

Age: 5-12 Fall Height:72" Use Zone:23'×23'

NATURE

PRIMARY







6' FREESTANDING SINGLE SLIDE QSFS-SL72031LS

Ages: 5-12 Fall Height: 72" Use Zone: 27' x 16'

NATURE











5' FREESTANDING SINGLE SLIDE QSFS-SL6001WC

Ages: 5-12 Fall Height: 60" Use Zone: 24' x 17'

NATURE


PRIMARY











DELICATE ARCH | QSMR-210002

Ages: 5-12 Fall Height: 83" Use Zone: 20' x 16'

PRIMARY











BALANCED ROCK I QSMR-210001

Ages: 5-12 Fall Height: 83" Use Zone: 20' x 17'











FIRE TRUCK RIDER I QSSR-21006

Ages: 2-5 Use Zone: 15'×13'



HORSE RIDER I QSSR-21008

Ages: 2-5 Use Zone: 15'×13'



BEE RIDER I QSSR-21007

Ages: 2-5 Use Zone: 15'×13'



PONY RIDER I QSSR-21004

Ages: 2-5 Use Zone: 15'×14'



CATERPILLAR CRAWL TUNNEL-UNIT QSHW1-S308

Ages: 2-5 Use Zone: 11'×11'





CATERPILLAR CRAWL TUNNEL-COMPLETE SET QSHW1-S309

Ages: 2-12 Use Zone: 17'×13'

WiseFREE Quick Ship





GFRC TIMBER CRAWL TUNNEL QS72-22001

Ages: 2-12 Use Zone: 10' x 9'



FROG HOPPER QSFS-CL0019N

Ages: 2-12 Use Zone: 17' x 17'



STAND & SPIN I QS75-21003

Ages: 5 -12 Use Zone: 21' x 21'



LOTUS SPINNER

I QS75-21004

Ages: 5 -12 Use Zone: 20' x 20'



NEW

TETHERBALL SET QS72-21031



BALANCE BEAM QS75-21009-110

Ages: 2-12 Use Zone: 13' x 6'



LEAF BALANCE STEPS QS75-21012-111

Ages: 2-12 Use Zone: 20' x 15'

WISE TOSS I QSLS-JSQC006 Ages: 2-12 Use Zone: 9' x 9'



PLAYGROUND BALLS (SET OF 6) QS72-21032









WISE WHITE BOARD QS78-21002




WISE PAINT BOARD



ALLIE THE APPLE QS78-21007















RAINBOW XYLOPHONE QS72-22003



QS78-21008

4WP

WiseSITE **Quick Ship**

Wisdom offers a large variety of Quick Ship site furnishings to add to any area. Quick order is placed. With ADA options available,







12" TIMBER BORDER W/SPIKE **QSTB-5212-AP**



HALF ADA RAMP **QSTB-6244-AP**



6' RECTANGULAR PICNIC TABLE WISEBIN PERFORATED PATTERN QSSAP-21001-110



QS72-21021-114



SINGLE BIKE RACK QS72-21015-131



6' BENCH W/BACK PERFORATED PATTERN QSSAP-21002-110



WISEBIN WITH RAIN COVER QS72-21022-110



